









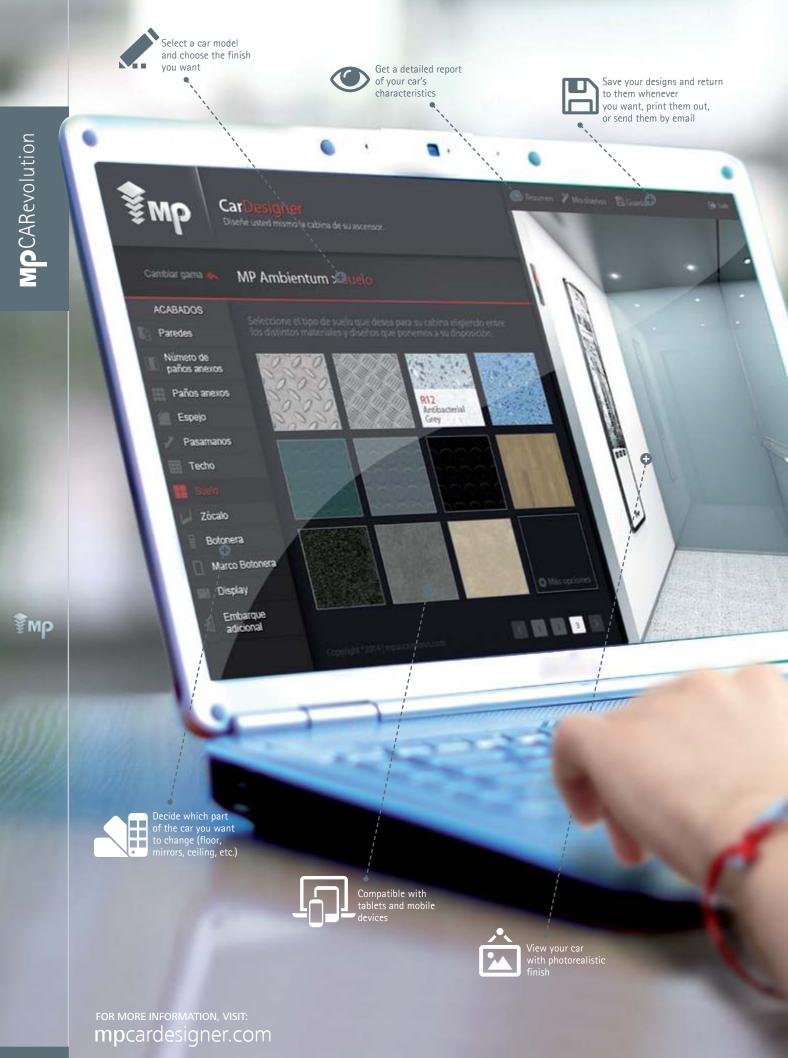
A car tailored to your needs

At MP Lifts, we want to make your life easier. That's why we provide you with all the tools necessary for the design of your car to be a perfect fit with the design of your building. No more restrictions, no more looking though lots of options and models which don't fit in with your designs.

Now all you have to do is choose a car range and then design your car. You can choose from our many finishes and combine them as you want.

The car of your imagination, within your reach







MP CarDesigner

** You yourself design the car for your lift

We present you with a new tool with infinite possibilities

Now, configuring and viewing the car you want will be very simple.

We provide you with everything you need to design a car tailored to your needs.

The new range of MP CARevolution cars allows you to quickly and intuitively customise the various finishes available, view the configuration chosen, save, print, send by email and ask for more information on the resulting car.

An online tool which can be run on any web browser or mobile or desktop device and is optimised for use on tablets.

Wherever and whenever you want

1/1/2



MpCARevolution

O VILITER

Plastic-coated steel

koloro

- **14** K01 White
- 15 KO4 Night Black
- 16 K10 Atlantic Blue
- 17 K11 Techno Grey
- 18 K17 Nature Beige

avatar

- 19 K41 Platinum
- 20 K42 Timber

O STYLE

Melamina | Laminated Plywood

newform

- 21 NEO2 Golden Rot
- 22 NEO4 Fresno
- 23 NE05 White Orchid
- 24 NEO6 Grey Soft

25 exclusive

nature

- 26 NAO1 Oak Nature
- 27 NA04 Olmo

O SUPRA

Stainless steel

- 28 XO2 SB Finish Stainless Steel
- 29 X12 Mirror Finish Steel
- **30** X13 Linen
- 31 X16 SB Finish Stainless Steel Plus
- 32 X22 Super Mirror Shine
- 33 X25 Golden Shine

O SUPRAMAX

Chipboard with milled phenolic laminate

34 1636

AMBIENTUM

Customised walls with coloured glass panels or printed photos

IJ

35 Al1

37 AI5

36 Al3 38 Al6 (OTHER FINISHES: Al2, Al4, Al7, Al10)

color

39 AC10

41 AC9

40 AC5

(OTHER FINISHES: AC1, AC2, AC4, AC7, customized RAL)

42 unike

full


43 Al6 AC4

(OTHER FINISHES: Al1, Al2, Al3, Al4, Al5, Al7, Al10, unike)

AC1, AC2, AC5, AC7, AC9, AC10, customized RAL)







Assembly and maintenance made easier





FLOORING

Greater regulation during construction, meaning adaptation to any lift shaft.



Hinged **OPERATING PANEL**

which can be easily accessed for maintenance work.



LED LIGHTING with a two-year guaranteed service life, meaning less maintenance work.



WALL PANELS

Optimisation of assembly times thanks to a reduction in weight and to new fixtures.



Integration with MP ecoGO CONTROLLER. Pre-wired and with plug, making connecting the lighting easier.



Countless advantages for users



LESS NOISE inside the car thanks to vibroacoustic car wall panels.



OPTIMISATION OF THE USEFUL HEIGHT INSIDE THE CAR thanks to new lighting concepts.



LESS NOISE inside the car, meaning greater comfort.



MORE INFORMATION FOR USERS thanks to the TFT display.



OPTIMISATION OF THE CAR'S USEFUL AREA. Reduction in the thickness of walls.



The photos of finishes shown in this catalogue may differ slightly from the actual material used.





WALL: K01 White | FLOOR: R24 Circle Black | CEILING: L100
MIRROR: Full with Band | OPERATING PANEL FRAME: AL11 Grey
OPERATING PANEL: FUSION COLOR AC7
DISPLAY: LCD | HANDRAIL: P13X12 | SKIRTING: AL12 Natural

These finishes are shown in the photo below





WALL: K04 Night Black | FLOOR: G59 Artificial Granite White CEILING: L40 | MIRROR: Width of Panel | OPERATING PANEL FRAME: AL04 Black | OPERATING PANEL: FUSION COLOR AC4 DISPLAY: TFT | HANDRAIL: P12X12 | SKIRTING: AL12 Natural



Range Finish
KOOOTO :: KO4 Night Black
Solid colours

These finishes are shown in the photo below



Atlantic Blue Techno Grey Nature Beige

White






WALL: K10 Atlantic Blue | FLOOR: G53 Artificial Granite Night Mist CEILING: L97 | MIRROR: Width of Panel | OPERATING PANEL FRAME: AL11 Grey | OPERATING PANEL: FUSION COLOR AC7 DISPLAY: LCD | HANDRAIL: P13X12 | SKIRTING: AL12 Natural

These finishes are shown in the photo below

Night Black Techno Grey Nature Beige

White







WALL: K11 Techno Grey | FLOOR: R28 Circle Grey CEILING: L95 | MIRROR: Width of Panel

OPERATING PANEL: FULL HEIGHT COLUMN X24
DISPLAY: LCD | HANDRAIL: P13X12 | SKIRTING: AL12 Natural



Range Finish K11 Techno Grey Finish





K04 K10 K17 Night Black Atlantic Blue Nature Beige

K01 White





WALL: K17 Nature Beige | FLOOR: R58 Vinyl Stone Charcoal Concrete | CEILING: L95 | MIRROR: Width of Panel | OPERATING PANEL FRAME: AL11 Grey | OPERATING PANEL: FUSION COLOR AC7 DISPLAY: LCD | HANDRAIL: P13X12 | SKIRTING: AL12 Natural

These finishes are shown in the photo below

K04 Night Black

K10

Atlantic Blue Techno Grey

K11

K01

White





WALL: K41 Platinum | FLOOR: G59 Artificial Granite White CEILING: L100 | MIRROR: Partial | OPERATING PANEL FRAME: AL11 Grey | OPERATING PANEL: FUSION COLOR AC7 DISPLAY: LCD | HANDRAIL: P13X12 | SKIRTING: AL12 Natural





Finish

These finishes are shown in the photo below



WALL: K41 Platinum

*Mo







WALL: K42 Timber | FLOOR: G59 Artificial Granite White CEILING: L24 | MIRROR: Width of Panel | OPERATING PANEL FRAME: AL04 Black OPERATING PANEL: FUSION SUPRA X02 DISPLAY: LCD | HANDRAIL: P13X12 | SKIRTING: AL12 Natural

These finishes are shown in the photo below





*MS

WALL: NE02 Golden Rot | FLOOR: R42 Vinyl Oak | CEILING: L24 MIRROR: Width of Panel | OPERATING PANEL FRAME: AL11 Grey


OPERATING PANEL: FUSION COLOR AC7

DISPLAY: LCD | HANDRAIL: P13X12 | SKIRTING: AL04 Black



Range newform NE02 Golden Plastic-coated chipboard (melamine)

Finish Rot



NE06 Grey

Soft

NE05 White

Orchid

NE04 Fresno



WALL: NE04 Fresno | FLOOR: G02 Natural Granite Pink CEILING: L100 | MIRROR: Full with Band | OPERATING PANEL FRAME: AL11 Grey | OPERATING PANEL: FUSION COLOR AC7 DISPLAY: LCD | HANDRAIL: P13X12 | SKIRTING: AL12 Natural

These finishes are shown in the photo below

NE05 White Orchid

NE06 Grey

NE02

Golden Rot





22

*Mb


WALL: NE05 White Orchid | FLOOR: G04 Natural Granite Crystal White CEILING: L61 | MIRROR: Width of Panel | OPERATING PANEL FRAME: AL11 Grey | OPERATING PANEL: FUSION COLOR AC5 DISPLAY: LCD | HANDRAIL: P12X12 | SKIRTING: AL12 Natural



Range newform NE05 White Plastic-coated chipboard (melamine)

Finish Orchid

These finishes are shown in the photo below



NE04 Fresno



NE06 Grey Soft



WALL: NE06 Grey Soft | FLOOR: R73 Indigo Woven CEILING: L40 | MIRROR: Width of Panel | OPERATING PANEL FRAME: AL11 Grey | OPERATING PANEL: FUSION COLOR AC4 DISPLAY: TFT | HANDRAIL: P13X12 | SKIRTING: AL12 Natural

These finishes are shown in the photo below







NE02





NE04 Golden Rot


WALL: NE06 Grey Soft

WALL: Exclusive | ATTACHED WALL PANEL: Exclusive | FLOOR: G59 Artificial Granite White | CEILING: L40 | MIRROR: Width of Panel OPERATING PANEL FRAME: ALO4 Black | OPERATING PANEL: SUPRA X02 DISPLAY: LCD | HANDRAIL: P13X12 | SKIRTING: AL12 Natural





These finishes are shown in the photo below





WALLS: Exclusive. Customise the walls with a wide range of finishes and textures.



WALL: NA01 Oak Nature | FLOOR: G04 Natural Granite Crystal White CEILING: L100 | MIRROR: Full with Band | OPERATING PANEL FRAME: AL11 Grey | OPERATING PANEL: FUSION COLOR AC7 DISPLAY: LCD | HANDRAIL: P13X12 | SKIRTING: AL12 Natural

These finishes are shown in the photo below









26

WALL: NA01 Oak Nature


*MS

WALL: NA04 Olmo | FLOOR: G53 Artificial Granite Night Mist CEILING: L95 | MIRROR: Width of Panel | OPERATING PANEL FRAME: AL11 Grey | OPERATING PANEL: FUSION COLOR AC7 DISPLAY: LCD | HANDRAIL: P13X12 | SKIRTING: AL12 Natural





These finishes are shown in the photo below





NA01 Oak Nature

WALL: NA04 Olmo



WALL: X02 SB Finish Stainless Steel | FLOOR: G01 Natural Granite Black CEILING: L21 | MIRROR: Width of Panel | OPERATING PANEL FRAME: AL11 Grey | OPERATING PANEL: FUSION COLOR AC7 DISPLAY: LCD | HANDRAIL: P13X12 | SKIRTING: X02 SB Finish Stainless Steel

These finishes are shown in the photo below

X25 Golden Shine

X22 SuperMirror Shine



X12 Mirror

Finish Steel

X13 Linen

X14 Leather X16 SB Finish

Stainless Steel Plus

Skin



\$MD

28

*MS

WALL: X12 Mirror Finish Steel | FLOOR: G01 Natural Granite Black

CEILING: L100 | MIRROR: Partial | OPERATING PANEL FRAME: AL11 Grey | OPERATING PANEL: FUSION COLOR AC7 DISPLAY: LCD HANDRAIL: P13X12 | SKIRTING: X12 Mirror Finish Steel



These finishes are shown in the photo below



X13

SB Finish

Stainless Steel

X14 Leather

Skin

X16 SB

Steel Plus

Finish Stainless SuperMirror Golden Shine

Shine

Finish Steel

(AISI 304)


X25

*Mb

WALL: X13 Linen | FLOOR: G63 Eco Granite Star Light CEILING: L96 | MIRROR: Full with Band | OPERATING PANEL FRAME: AL11 Grey | **OPERATING PANEL**: FUSION COLOR AC7 **DISPLAY**: LCD | **HANDRAIL**: P13X12 | **SKIRTING**: X13 Linen

These finishes are shown in the photo below

X22 X25 SuperMirror Golden Shine Shine



X12

Mirror Finish

Steel

SB Finish

Stainless Steel

X14 Leather

Skin

X16 SB

Steel Plus

Finish Stainless

30

WALL: X13 Linen

(AISI 304)


*MO

WALL: X16 SB Finish Stainless Steel Plus | FLOOR: G53 Artificial Granite Night Mist | CEILING: L24 | MIRROR: Width of Panel | OPERATING PANEL FRAME: AL04 Black | OPERATING PANEL: FUSION SUPRA X25 | DISPLAY: LCD | HANDRAIL: P12X12 | SKIRTING: X16 SB Finish Stainless Steel Plus

SUPRA Stainless steel

Finish X16 SB Finish Stainless Steel Plus

These finishes are shown in the photo below



X02

SB Finish

Stainless Steel

X12

Mirror Finish

Steel

X13

X14 Leather

Skin

X22

Shine

X25

SuperMirror Golden Shine

(AISI 316)

*MS




WALL: X22 SuperMirror Shine | FLOOR: G04 Natural Granite Crystal White CEILING: L21 | MIRROR: Width of Panel | OPERATING PANEL FRAME: AL11 Grey | OPERATING PANEL: FUSION COLOR AC7 DISPLAY: LCD | HANDRAIL: P13X12 | SKIRTING: X22 Super Mirror Shine

These finishes are shown in the photo below

X16 SB X25 Finish Stainless Golden Shine

Steel Plus



X02

SB Finish

X12

Mirror Finish

Steel

X13

Linen

X14 Leather

32

WALL: X25 Golden Shine | FLOOR: G04 Natural Granite Crystal White CEILING: L97 | MIRROR: Full with Band | OPERATING PANEL FRAME: AL11 Grey | OPERATING PANEL: FUSION COLOR AC7 | DISPLAY: LCD HANDRAIL: P13X12 | SKIRTING: X02 SB Finish Stainless Steel



X25 Golden Shine

These finishes are shown in the photo below



WALL: X25 Golden Shine (AISI 304)



SB Finish

Stainless Steel

X12

Mirror Finish





Skin





Finish Stainless Steel Plus

X22 SuperMirror Shine

WALL: 1636 | FLOOR: G59 Artificial Granite White CEILING: L97 | MIRROR: Width of Panel OPERATING PANEL: FULL HEIGHT COLUMN X02 DISPLAY: LCD | HANDRAIL: P13X12 | SKIRTING: AL12 Natural

These finishes are shown in the photo below





WALL: Al1 | ATTACHED WALL PANEL: NA04 Olmo | FLOOR: R59 Vinyl Stone Grey Concrete | CEILING: L61 | MIRROR: Width of Panel OPERATING PANEL FRAME: AL04 Black | OPERATING PANEL: FUSION JL Al1 | DISPLAY: LCD | HANDRAIL: P13X12 | SKIRTING: AL12 Natural

AMBIENTUM Customised walls with coloured glass panels or printed photos

Range Finish JL :: Al1

These finishes are shown in the photo below



AI3

Al4

AI5

Al6

AI7

* MD


AMBIENTUM

Customised walls with coloured glass panels or printed photos



WALL: Al3 | ATTACHED WALL PANEL: NA04 Olmo | FLOOR: G04 Natural Granite Crystal White | CEILING: L96 | MIRROR: Width of Panel | OPERATING PANEL FRAME: AL11 Grey | OPERATING PANEL: FUSION COLOR AC10 DISPLAY: LCD | HANDRAIL: P13X12 | SKIRTING: AL12 Natural

These finishes are shown in the photo below





WALL: AI3















AI10

Al2 Al4 Al5

WALL: AI5 | ATTACHED WALL PANEL: NE05 White Orchid | FLOOR: G59 Artificial Granite White | CEILING: L40 | MIRROR: Width of Panel OPERATING PANEL FRAME: AL04 Black | OPERATING PANEL: FUSION JL AI5 | DISPLAY: TFT | HANDRAIL: P13X12 | SKIRTING: AL12 Natural

WALL: AI5

AI1

Al2

AI3

Al4

Al6

AI7

AMBIENTUM Customised walls with coloured glass panels or printed photos

Range Finish Al5

These finishes are shown in the photo below



* MD

AMBIENTUM

Range Finish Al6

Customised walls with coloured glass panels or printed photos

WALL: Al6 | ATTACHED WALL PANEL: K10 Atlantic Blue | FLOOR:
R13 Antibacterial Blue | CEILING: L100 | MIRROR: Width of Panel
OPERATING PANEL FRAME: AL04 Black | OPERATING PANEL: FUSION
JL Al6 DISPLAY: TFT | HANDRAIL: P13X12 | SKIRTING: AL12 Natural

These finishes are shown in the photo below





WALL: AI 6

Al1

Al2

AI3

Al4


AI5

AI7

AI10



These finishes are shown in the photo below



AMBIENTUM

Range Finish COO AC5

Customised walls with coloured glass panels or printed photos

WALL: AC5 | ATTACHED WALL PANEL: K01 White | FLOOR: G54
Artificial Granite Mist | CEILING: L100 | MIRROR: Partial | OPERATING
PANEL FRAME: AL04 Black | OPERATING PANEL: FUSION JL Al1
DISPLAY: LCD | HANDRAIL: P13X12 | SKIRTING: AL04 Black

These finishes are shown in the photo below





WALL: AC9 | ATTACHED WALL PANEL: NA01 Oak Nature | FLOOR: R42 Vinyl Oak | CEILING: L40 | MIRROR: Partial | OPERATING PANEL FRAME: AL04 Black | OPERATING PANEL: FUSION JL Al2 | DISPLAY: TFT HANDRAIL: P13X12 | SKIRTING: AL04 Black

AMBIENTUM
Customised walls with coloured
glass panels or printed photos



These finishes are shown in the photo below



AC1

AC2

AC4

AC5

AC7

AC10

customized

AMBIENTUM

Range unike

Customised walls with coloured glass panels or printed photos

WALL: Unike | ATTACHED WALL PANEL: NE05 White Orchid | FLOOR:
G59 Artificial Granite White | CEILING: L40 | MIRROR: Width of Panel
OPERATING PANEL FRAME: AL04 Black | OPERATING PANEL: SUPRA X02
DISPLAY: LCD | HANDRAIL: P13X12 | SKIRTING: AL12 Natural

These finishes are shown in the photo below

These finishes are shown in the photo below



WALL: unike. Customise the wall with your own images.



WALL: AI6 ATTACHED WALL PANEL: AC4

FLOOR: R61 Vinyl Stone | CEILING: L40 | MIRROR: Partial

OPERATING PANEL FRAME: AL11 Grey | OPERATING PANEL: FUSION JL Al6

DISPLAY: LCD | HANDRAIL: P13X12 | SKIRTING: AL12 Natural

These finishes are shown in the photo below

panels or printed photos and the COP integrated into the glass panel



Finish



AI1

Al2

AI3

Al4

AI5

AI7

AI10

unike








*MD

Car Finishes > WALLS

STANDARD

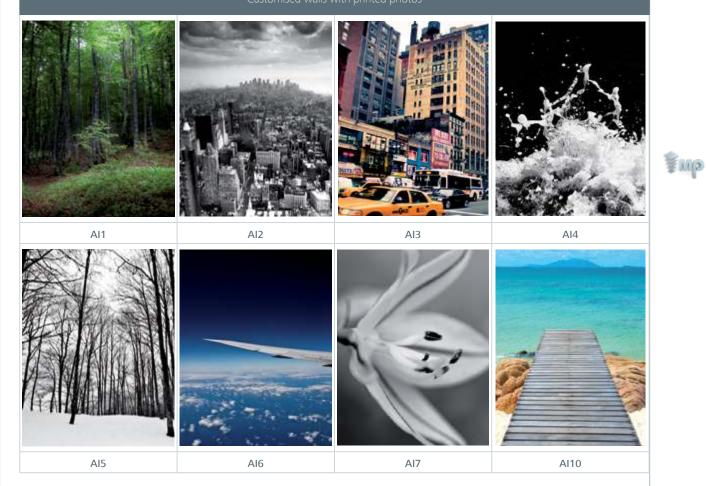


▲ STANDARD





▼ AMBIEMTUM JL Customised walls with printed photos



Car Finishes > FLOORING

STANDARD







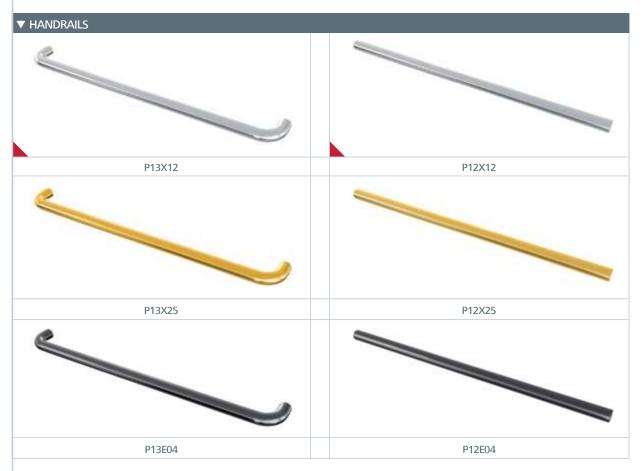


















Versatility and design within your reach

Provides a wide variety of COPs, both full height type and medium height, with different colours, stainless steel or with pictures that you will choose in our album or bring yourself.

A new concept for operating panels

Folding COPs with an easy access for maintenance work.

FUSION COPs (medium height): 1535 x 240 (mm) / Full Height Column: 2040 x 230 (mm).



▼ FUSION COLOR OPERATING PANEL



Material: thermoplastic polyester extruded (PET). Aluminium frame, black (AL04) or grey (AL11) coloured.

▼ FUSION JL OPERATING PANEL









▼ FULL HEIGHT COLUMN OPERATING PANEL



Material: stainless steel AISI 304, except X02: AISI 441 and X16: AISI 316.

▼ FUSION SUPRA OPERATING PANEL



Material: stainless steel AISI 304, except X02: AISI 441 and X16: AISI 316. Aluminium frame, black (AL04) coloured.



▲ STANDARD



More information for users

We offer a wide range of customised TFT and LCD displays. The new TFT designs offer outstanding image quality, providing users with clearer and more accurate information.

Cutting-edge technology for you



Adaptable to any model

DISPLAYS TFT-070E and LCD-070E with MP ecoGO controller.









DISPLAYS TFT-043 and 639 with Vía Serie or MicroBASIC controllers.










DISPLAY VS-LCD with Vía Serie controllers.









Material: stainless steel AISI 304, except X02: AISI 441 and X16: AISI 316.







NOTE: NOTE: Only with STYLE and SUPRAMAX decors



*Me





▲ STANDARD

▼ H25 LIGHTING



* L90 (600 mm x 600 mm) fixed measurements



L61



L97 (600 mm x 600 mm) fixed measurements



L96

- NOTE: In cars with grid soffits, if the width or depth exceeds 1550 mm, two grids shall be used. If the depth and width both exceed 1550 mm, 4 grids shall be used. This is not applicable to L61 lighting.
 - * LED plate to be fixed directly to ceiling. Available with open ceilings (painted) or with laminate lining (finishes allowed: VILITER and SUPRA).





Model L21




Model L40



Model L95







0.0



globalNETWORK